CIVIC EDUCATION

Grade 6

Educational Publications Department



To obtain textbooks in electronic medium www.edupub.gov.lk

First Print - 2014
Second Print - 2015
Third Print - 2016
Forth Print - 2017
Fifth Print - 2018
Sixth Print - 2019

All Rights Reserved

ISBN 978 - 955 - 25 - 0084 - 8

Published by Educational Publications Department Printed by S&S Printers (Pvt) Ltd. No. 49, Jayantha Weerasekara Mawatha, Colombo 10.

11

The National Anthem of Sri Lanka

Sri Lanka Matha

Apa Sri Lanka Namo Namo Namo Matha

Sundara siri barinee, surendi athi sobamana Lanka

Dhanya dhanaya neka mal palaturu piri jaya bhoomiya ramya

Apa hata sepa siri setha sadana jeewanaye matha

Piliganu mena apa bhakthi pooja Namo Namo Matha

Apa Sri Lanka Namo Namo Namo Matha

Oba we apa vidya

Obamaya apa sathya

Oba we apa shakthi

Apa hada thula bhakthi

Oba apa aloke

Apage anuprane

Oba apa jeevana we

Apa mukthiya oba we

Nava jeewana demine, nithina apa pubudukaran matha

Gnana veerya vadawamina regena yanu mana jaya bhoomi kara

Eka mavakage daru kela bevina

Yamu yamu vee nopama

Prema vada sema bheda durerada

Namo, Namo Matha

Apa Sri Lanka Namo Namo Namo Matha

අපි වෙමු එක මවකගෙ දරුවෝ එක නිවසෙහි වෙසෙනා එක පාටැති එක රුධිරය වේ අප කය තුළ දුවනා

වබැවිනි අපි වෙමු සොයුරු සොයුරියෝ වක ලෙස වහි වැඩෙනා ජීවත් වන අප මෙම නිවසේ සොඳින සිටිය යුතු වේ

සැමට ම මෙත් කරුණා ගුණෙනී වෙළී සමගි දමිනී රන් මිණි මුතු නො ව චීය ම ය සැපතා කිසි කල නොම දිරනා

ආනන්ද සමරකෝන්

ஒரு தாய் மக்கள் நாமாவோம் ஒன்றே நாம் வாழுமில்லம் நன்றே உடலில் ஓடும் ஒன்றே நம் குருதி நிறம்

அதனால் சகோதரா் நாமாவோம் ஒன்றாய் வாழும் வளரும் நாம் நன்றாய் இவ் இல்லினிலே நலமே வாழ்தல் வேண்டுமன்றோ

யாவரும் அன்பு கருணையுடன் ஒற்றுமை சிறக்க வாழ்ந்திடுதல் பொன்னும் மணியும் முத்துமல்ல - அதுவே யான்று மழியாச் செல்வமன்றோ

> ஆனந்த சமரக்கோன் கவிதையின் பெயர்ப்பு



Being innovative, changing with right knowledge Be a light to the country as well as to the world.

Message from the Hon. Minister of Education

The past two decades have been significant in the world history due to changes that took place in technology. The present students face a lot of new challenges along with the rapid development of Information Technology, communication and other related fields. The manner of career opportunities are liable to change specifically in the near future. In such an environment, with a new technological and intellectual society, thousands of innovative career opportunities would be created. To win those challenges, it is the responsibility of the Sri Lankan Government and myself, as the Minister of Education, to empower you all.

This book is a product of free education. Your aim must be to use this book properly and acquire the necessary knowledge out of it. The government in turn is able to provide free textbooks to you, as a result of the commitment and labour of your parents and elders.

Since we have understood that the education is crucial in deciding the future of a country, the government has taken steps to change curriculum to suit the rapid changes of the technological world. Hence, you have to dedicate yourselves to become productive citizens. I believe that the knowledge this book provides will suffice your aim.

It is your duty to give a proper value to the money spent by the government on your education. Also you should understand that education determines your future. Make sure that you reach the optimum social stratum through education.

I congratulate you to enjoy the benefits of free education and bloom as an honoured citizen who takes the name of Sri Lanka to the world.

Akila Viraj Kariyawasam

Minister of Education

Foreword

The educational objectives of the contemporary world are becoming more complex along with the economic, social, cultural and technological development. The learning and teaching process too is changing in relation to human experiences, technological differences, research and new indices. Therefore, it is required to produce the textbook by including subject related information according to the objectives in the syllabus in order to maintain the teaching process by organizing learning experiences that suit to the learner needs. The textbook is not merely a learning tool for the learner. It is a blessing that contributes to obtain a higher education along with a development of conduct and attitudes, to develop values and to obtain learning experiences.\

The government in its realization of the concept of free education has offered you all the textbooks from grades 1-11. I would like to remind you that you should make the maximum use of these textbooks and protect them well. I sincerely hope that this textbook would assist you to obtain the expertise to become a virtuous citizen with a complete personality who would be a valuable asset to the country.

I would like to bestow my sincere thanks on the members of the editorial and writer boards as well as on the staff of the Educational Publications Department who have strived to offer this textbook to you.

W. M. Jayantha Wickramanayaka

Commissioner General of Educational Publications Educational Publications Department Isurupaya Battaramulla. 10-04-2019 **Monitoring and Supervision**

W.M. Jayantha Wickramanayaka

- Commissioner General of Educational Publications Educational Publications Department

Direction

W.A. Nirmala Piyaseeli

Co-ordination

Dakshina Kasturiarachchi

Editor Board

Vishaka Sooriyabandara

A.H.T. Thakshila Jayamini

S.V.Y. Kumari De Silva

R.M.P.A. Gunathilaka

Palitha Aravinda Virakkodi

Dakshina Kasturiarachchi

Writer Board

C.S.Jayasinha

Anoma Karunarathna

M.K. Kingsli Priyantha

J.M.M. Jayasundara

K.D.D. Percival

P.N. Nimesha Dilshni Dayarathne

Illustrations and Cover Page

D. H. Mithila Udara

Technical AssistanceA. Asha Amali Weerarathna

- Commissioner (Development) Educational Publications Department

- Assistant Commissioner,

Educational Publications Department

- Senior Lecturer,

University of Sri Jayewardenepura

- Vice President,

Ruhuna National College of Education

- Senior Lecturer,

National Institute of Education

- Senior Lecturer,

Siyana National Institute of Education,

- Assistant Commissioner,

Educational Publications Department

- Assistant Commissioner,

Educational Publications Department

- Manager of Teacher Center - Horana

- In Service Advisor,

Zonal Education Office - Colombo

- Senior Lecturer,

College of Education College of Education

- Teachers' Service

- Retired Senior Lecturer,

National Institute of Education.

- Assistant Lecturer,

University of Kelaniya

- IT Unit

Educational Publications Department

- IT Unit

Educational Publications Department

Index

Our School

01 - 39

The Region We Live in

40 - 60

A Good Citizen

61 - 91

01

Our School

Introduction

Apart from home, the environment that is most familiar to us is our school. The school performs an immense service in moulding us into good citizens possessing intelligence, quality and merit. The school is an institution that contributes not only to the development of the individual but also to the development of society. How much has the school influenced us in providing the competencies and skills necessary to contribute to the development of society as an active member? That is why we honour and respect the school since it produces a successful person to society. By studying this chapter you will get the opportunity to develop the necessary skills to identify your school, and work as an active, commendable member of society.



Fig 1.1

Let us identify the school

1.1 History of our School

Your family, your village and you have a history. Similarly, your school too has a history. History, is the study of past events, particularly in human affairs.

What is meant by the history of a school is the study of its development from the day it was started up to the present day.

"The source" is the common name that helps us to identify all the things in history.

Given below are several sources that help you find information about the history of your school.

- ★ Plaques placed at various locations in the school
- ★ Old documents, pictures, and photographs in the city or village library
- ★ Retired principals and teachers
- ★ Documents maintained in the school (log-books, student admission registers, mark books, census reports)
- ★ Chiefs of places of religious worship
- **★** Past students

The students of Grade 6 discussed to seek information regarding their school. For this purpose present students decided to invite the first student admitted to the school to get information from him or her.

With the help of the teacher the students met the school principal to get information about the history of their school. They wanted to get particulars about the first student admitted to the school. The principal gave them the opportunity to examine the old admission register of the school. This is what had been entered in it about the first student to be admitted to the school.

Admission	Date of	Name of student	Date of birth
Number 01	admission	M.A. Appuhamy	1930.01.30
U1	1935.01.09		

The subject teacher was able to bring eighty year old Mr. M.A. Appuhamy to the school, with the help of the past students of the school and parents. Mr. Appuhamy who came to the school on the invitation of the teacher was received by the students with a sheaf of betel.



Fig 1.2

The principal introduced the visitor amidst the applause of the students. After receiving Mr. Appuhamy, the subject teacher explained what the students wanted to know about the history of the school. Mr. Appuhamy revealed to the students details regarding the past of the school, in an interesting manner. "My dear sons, daughters, I felt very happy when I came to this place. I remembered the day when I, as a child like you, was

admitted to this school.

As my parents told me, this school had been started in 1935 as a government school. That was for the children of the village who found it difficult to go to the school in the city. Those days, there were only two schools in the city. One was a missionary school. The other was a Buddhist school. There were not many families in the village. There were only about twenty families residing here. Most of the people in the village were farmers by occupation. There were potters also. My father was a businessman. There were carters and chena cultivators. There were also children who did not attend school, in the village. The children of the rich people of the village went to the schools in the city. But it was not that easy to go to the city as now. It took quite a long time to get to the city along the gravel road, by buggy cart. Most people walked to the city.

This school was first started by Mr. M.A. Bandara, on a small block of land at the end of the bazaar that belonged to my father. It was a small cadjan thatched, wattle and daub room. The teacher was Mr. Sekara Vidanarachchi. After leaving a little space for the staff room, the rest was used for the school. I was the first student to be admitted. Afterwards, about fourteen students were admitted to the school, from time to time. The small building in the distance was where the school was located at first.

"Studying along with me in the same class were Pelis, Shanmugam, Dingiri Banda, Uma, Piyasena and Cader. Later, various philanthropists donated lands and buildings. We got desks and chairs. Till then, we studied sitting on long benches. Later, more children came and the number of teachers increased. Later, our school was made a Central College. It was only after that we got large buildings, laboratory and other facilities.

"Not only children of the village, clever children from neighbouring areas too came to this school for further education. I too entered university. The school produced academics and professionals who rendered an effective service to the country. On completion of my university education, I was appointed to this same school as a teacher."

"On the first day, I assumed duties, the principal introduced me at the morning assembly as a brilliant student of this school. Later, I became the principal of the school. The school today is more developed than it was at our time. It will improve further in future. My request to all of you is to be one like me, who can speak with pride about your school" saying this Mr. Appuhamy concluded his speech. All the students applauded with pleasure.

On the following day, during the Citizenship Education period the students discussed with the teacher what they had learned from Mr. Appuhamy. The teacher's view was that further information could be gathered from the documents available in the school. The documents were examined, with the permission of the principal. Much of the facts available were correct. The students felt really proud of their school.



- 1. Your school too has a history as the above school. Based on the sources that helped you to find the history of your school, answer the following questions.
- (i) What reason initiated to start your school?
- (ii) When was your school started?
- (iii) Name the pioneers who strated the school.

02. Complete the table below in relation to your school.

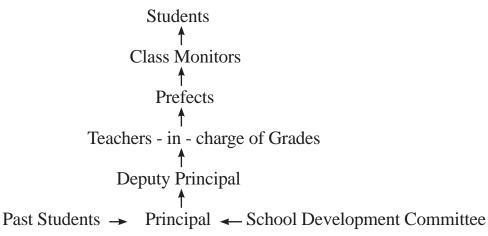
	At the beginning	At Present
Name of your school		
Land area		
Name of principal		
Number of buildings		
Number of staff members		
Number of students		

- 03. i Write the names of brilliant students produced by your school and the fields where they excelled.
 - ii Select one of them and write an article to the notice board appreciating the service rendered by him/her.
- 04. Having identified the sources that can be used to learn history, prepare an article for the wall paper regarding the history of your school.

1.2 Let us inquire on the organizational structure of the school

The organizational structure of the school is the manner in which the administration and the developmental affairs of the school are organized. This organizational structure may change according to the number of students and the teachers in the school. In your school too, there is an organizational structure.

Rough plan of a school organizational structure



for free distribution



- 1. Answer the following questions based on school organizational structure.
 - (i). What is the main designation related to the administration of the school?
 - (ii). Why is an administrative structure necessary for a school? Write 02 reasons.
- 2. Prepare a chart showing the administrative structure of your school.

The different roles of the school administrative structure

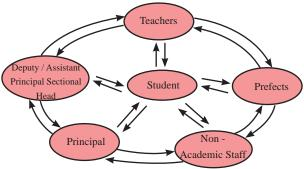


Diagram 1.1

Responsibilities and duties of the members of school (Role of the principal)

- Act as the head of the school and pilot of educational activities.
- Admission of students, their assignment into classes and assignment of teachers.
- Preparation of time tables and organization of classroom teaching activities.
- Launching of activities related to the development and welfare of the staff.
- Implementation of the curriculum and its development.
- Supervision of teaching.
- Evaluation of teachers.
- Supervision of students' evaluation and discipline

 for free distribution

As the Head of the school

- ★ Implementation of the rules and regulations of the ministry and being responsible to the ministry about them.
- ★ Uplift the level of the school keeping close relationships with parents, past students, external community and institutions.
- * Acquisition of equipment and sports material necessary for the school and providing the space for their use.

Teachers

- ★ Inculcating decipline and decorum
- ★ Provide proper guidance to students for character development.
- ★ Co operation with all members of the school society and functioning with commitment.
- ★ Development of knowledge, attitudes and skills relevant to the subject.
- ★ Working in conformity with accepted norms, regulations and values.
- ★ Contributing to the educational and physical development of the school.
- ★ Conducting school term tests and submitting marks.
- **★** Implementing School Based Assessments.
- ★ Maintaining a pleasant environment within the classroom.
- ★ Treating all students equally.
- ★ Involving students in good acts and introducing them to society.

• Non-academic staff

- * Assisting the principal and the staff to implement school activities.
- * Assisting in the provision of facilities to the students for their educational activities.

- * Assisting in the maintenance of cleanliness and beauty of the school garden.
- ★ Assisting security activities.
- ★ Maintaining goodwill with students.

Students

- ★ Attending school daily.
- ★ Diligent involvement in studies.
- * Respecting the principal and the staff.
- ★ Co-operating and maintaining cordial relations with other students of the school.
- ★ Behave to safeguard the dignity of the school.
- ★ Safeguard rules, regulations and traditions and maintain discipline of the school.
- ★ Safeguarding the resources of school.
- * Assisting the systematic maintenance and cleanliness of the school environment.

When the duties and responsibilities mentioned above are fulfilled by individuals, it will greatly help raise the quality and the development of the school.



Meet three of the following and write three functions assigned to each of them.

- I. Principal or Deputy Principal
- II. Sectional Head
- III. Class Teachers
- IV. Prefects



- 1) Based on the diagram below, name the various organizations in the structure of your school.
- 2) Give three functions performed by each of them.



Diagram 1.2

1.3. I myself enquire information regarding me

As a student of the school, the facts given in the diagram will help you to identify your self correctly.

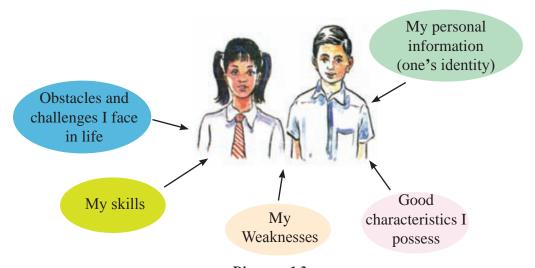


Diagram 1.3

1.3.1. WHO AM I?

Every citizen has an identity. In order to recognize your identity as a student, answer the questions below.



(1)	Your full name Your age Your address Date of admission to Admission number g				
(2)	To confirm the accurgiven.	acy of	informatio	n, mark "✓" in the	box
1. Th	e way you confirmed to	the cor	rrectness of	your full name.	
	Father		Mothe	er	
	Guardian Birth certificate		Class	teacher	
2. Th	e way you confirmed t	the cor	rrectness of	your age	
	Father		Mothe	er	
	Guardian		Birth	certificate	
	Class teacher Counting		A family	member/relation	
3. Th	e way you confirmed t	the cor	rrectness of	your address	
	Father		Mother		
	Family members		School		
From	the electoral register		Grama Ni	ladari	
4. Th	e way you confirmed t	the cor	rrectness of	your date of admis	ssion
	Father		Mothe	er	
	Guardian		Atteno registo		
	Class teacher		_	dance register	
10		for free	distribution		

5. The way you con	firmed the	correc	tness of y	your admissi	on number
Class teacher				Admission egister	
Attendance re	egister		1	egister	
Activit	y 6				
1) Enter your perso	nal informa		-	lete the give	n bio-data.
		Bio-d	ata		
1. Name with init	ials		•	• • • • • • • • • • • • • • • • • • • •	• • • • • • • • • • • • • • • • • • • •
2. Data of birth			:	•••••	•••••
3. Age on January	y 1st this ye	ear		• • • • • • • • • • • • • • • • • • • •	• • • • • • • • • • • • • • • • • • • •
Years		Mont	hs	Days	
4. Private address	3		:	•••••	•••••
5. Telephone No.	(If availab	le)			•••••
6. Name and add	ress of				
informant in an	emergency	y	:	•••••	•••••
(His/her phone	No. if avai	lable)			
7. Name of your	school			•	• • • • • • • • • • • • • • • • • • • •
8. Address of you	ır school			•	• • • • • • • • • • • • • • • • • • • •
9. School telephor	ne number			•	•••••
10. Date of admissi	on to school	ol		•	•••••
11. Distance to you	r residence	from	school	•	
Date	•••••		••••••	Signatu	re

You are an extra special individual. No one on earth is equal to you. You should be your own self. That is your identity.

One's good qualities

Sewwandi, a grade 6 student of Nelum class of Wewegama Junior school, wrote down her good qualities as follows.



Diagram 1.4



- 1. Identify good qualities you possess as shown above and write them.
- 2. Write the instances you really exhibited your good qualities mentioned above.
- eg:- Truthfulness: Telling the teacher, the true reason for getting late to school.

Showing one's skills



Fig 1.3 - An instance to show learning as a skill



Fig 1.4 - A boy wining the high-jump event at a Provincial Sports meet



Fig 1.5 - A group of students exhibiting their aesthetic abilities.



Fig 1.6 - A group of students preparing cool drinks to serve at a primary school sportsmeet.



Fig 1.7 - Grade 6 students helping small students in the primary school sportsmeet



Create an exhibit to show your talents using left overs, clay or young cadjan leaves.

Think of the points below in order to identify the talents you possess.

- 1. What are the talents you have displayed?
- 2. What are the instances where you had been a winner?
- 3. What are the creations you have made?
- 4. Have you identified the talents of others?
- 5. What are the words you used to show your appreciation of those talents?
- 6. What are the abilities others feel you possess?
- 7. For which talent of yours do others praise you?
- 8. What did you feel when others praised you?

Focus your attention on the life story of a great Sri Lankan who utilized his talents in his childhood, to conquer life.

Dr. C.W.W. Kannangara



Fig 1.8

Christopher William Wijekoon Kannangara was born on the 13th of October 1884 in the village of Randomba situated between Balapitiya and Ambalangoda. He lost his mother, at the age of six, but his step-mother treated him well.

Showing many talents in his childhood, he got his primary education from Randombe Wesley Missionary School. At a prize giving

of the school, little Kannangara received many prizes from the chief guest, Rev. J. H. Darel, the principal of Richmond College.

When C.W.W. Kannangara was 14 years old he won a scholarship to Richmond College. He received free board and lodging with facilities for education. Being quite satisfied with these facilities he focused his attention completely on studies, utilizing the facilities to the maximum. He never expected special privileges. It might have been because of the tough experiences that he had to face during his schooling that made up his mind to bring relief to the under privileged children of Sri Lanka. Being a very clever student, he scored the highest marks in Mathematics at the Cambridge Senior Examination of 1903. He was the leader of the school cricket team and a member of the football team. He was famous as a talented debater and an actor at school. He served as a teacher at the Richmond college. Serving as a teacher at Prince of Wales College, Moratuwa and Wesley College, he studied law.

He joined the legal profession in 1910. While practising as a lawyer he was involved in social work and politics. In 1923 he became a member of the State Council representing the Galle District. In 1931 C.W.W.Kannangara was reelected as a member of the State Legislative Council and he was the president of Sri Lanka Jathika Sangamaya as well.

He was the president of the executive committee on education of the state council and became the first Minister of Education in 1931. He was the pioneer of free education in Sri Lanka. C.W.W. Kannangara paved the path to all children to obtain free education from primary to university level while establishing Central Colleges and vernacular education system in Sri Lanka. Thus, C.W.W. Kannangara performed a dedicated service for the betterment of Sri Lankan education. As gratitude to his devoted service he was called the Father of Free Education of Sri Lanka.

One's own life experience Life experiences others possess From within the family or through social groups one represents By participating oneself with various training programs implemenated in society. Methodologies that can be Through the use of electronic media, (Video utilized for the development clips, internet, TV Programs, Radio of the abilities and talents **Programmes** that individuals possess Obtaining knowledge and experiences of veterans in various fields of skill Newspapers Observing the experiences of others and acting creatively Referring to and the study of books and writings relevant to one's field of abilities Diagram 1.5

Activity 9

1.Collect information on several local as well as foreign individuals who made life successful through their talents and with the help of the teacher complete the grid below by writing the fields in which they exhibited their talents.

Name	Field in which talent was exhibited	Talent
1		
2		
3		
4		
5		
6		
7		

- 2. Prepare a booklet containing information on the life of one of the individuals above.
- 3. Write your talents as a student.
- 4. Present to the class information on a skill of a particular friend that you appreciate.

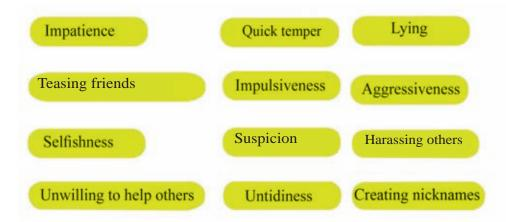
Have you identified your own talents? What should you do to develop these talents?

- ★ Identify what you can and what you like to do for doing it better.
- ★ Display your talent where and when appropriate and thereby build self-confidence in you.
- ★ Understand that your talents are important for the progress of society and improving them.
- * Realize that you can get the maximum use of your skills through the awareness of the nature of life and connect them with your own skills.

By excluding the things that are difficult for you or those you do not like, you can build up the aims of your life according to your talents and abilities

One's Weaknesses

Here are some weaknesses written down on the blackboard by the students of grade 6 "Araliya" class.



The story of a child who made a habit of telling lies

In a certain village there was a child who herded cattle. This boy who made telling lies a habit took his herd to a lawn in the middle of a forest for grazing. One day he began to scream....."Oh the tiger is here, please save me." Some people who were cutting firewood in the forest, ran to the place where the child was screaming. Then the boy stopped screaming and laugh sarcastically, He said,

"Oh! You got fooled, hoo, hoo, you got fooled!"

A few days later, this child began to scream as on the previous day from the middle of the forest," screaming the tiger is here, please save me!... That day too the people who heard him came running and realized that they had been fooled once again. They felt ashamed. On another day, when this boy was grazing the cattle a tiger actually came towards him, growling.

The child continued to scream...." the tiger has come,oh save me." Although the men who had come to the forest heard this cry they did not pay much heed nor did they go towards where the cry came from. Next day the people of the village came to know that the boy who went to herd the cattle had actually been attacked by the tiger.

The one who tells lies cannot be believed even when he is telling the truth.

As shown above, you too may have weaknesses. You, yourself must identify your weaknesses before others point them out to you.

Actions to be taken to minimize one's weaknesses

- **★** Identification of own weaknesses
- ★ Be humble enough to accept one's weaknesses when others point them out to you.
- ★ Determine to minimize one's weaknesses as much as possible.
- ★ Take action to see that the identified weaknesses do not re-occur again.



1. Complete the following grid with the guidance of your teacher.

	One's own weaknesses	Action that may be taken to minimize them.
1		
2		
3		
4		
5		

2. Write out the disadvantages you faced because of these weaknesses.

Obstacles and Challenges you face

As a student, you may have faced challenges when involved in your educational activities. These may be various challenges such as economic difficulties, failure of others to respect your identity, failure to get leadership, failure of others to accept you, pressure from rebellious students etc.

Every individual has to face challenges in life. You should believe that every challenge can be converted to strength that promotes success in life. Individuals who overcome challenges have become successful individuals, in the world.

Let us focus attention on information regarding an individual who faced challenges and conquered life.



Fig 1.9

Senaka Bibile, born on the 13th of February 1920 A.D. made Kathaluwa Ahangama in the district of Galle, his home.

He, who entered Trinity College, Kandy for his basic education faced a childhood full of wants and needs. On completing primary and secondary education he entered the medical faculty of the Colombo University.

Being an extremely clever student he won the gold medal for medicine and gold medal for surgery, a rare achievement for a student. In 1954 he became the head of the pharmacology department setup for the first time at the faculty of medicine. He was the first professor of pharmacology.

His main objective in life was to offer low - price pharmaceuticals to patients. In order to achieve this objective he became the founder of the State Osusala. His policy was to import the pharmaceuticals with the help the government and distribute them through the State Osusala. He emphasized the importance of using the original name of the drug instead of its commercial name. The drug policy he introduced was highly recognized and appreciated by the World Health Organization.

During the latter part of his life, while on a trip to popularize his principle of providing essential drugs to patients at affordable rates in third world countries, he passed away in Ghana.



- 1. Identify the obstacles/challenges, you face. Write out what kind of action you would take to overcome them.
- 2. Considering the example given below, complete the following table.

Challenges	How you	Its outcome		
you faced	faced them			
		To you	To the	To your
			members of	school
			your family	
e.g: Failure	Inculcating	Developing	Be proud of	Be diligent
to become	leadership	self	yourself	to be a
class	qualities	confidence		student
monitor		in you		with real
				leadership
				qualities

You should know that there are different ways to face the challenges and should understand to follow them.

Opportunities provided by the school for one's development

Knowledge, attitudes, skills and habits you acquire in school are of immense help to exist as a good citizen. The school provides you with subject knowledge and awareness. Similarly, while providing you with opportunities where such talents can be exhibited, it trains co-existence.

Opportunities provided by the school for your development.



Fig 1.10 Involvement in a Shramadana campaign

Fig 1.11 Involvement in classroom learning



Fig 1.12
Engaging in free activities under teacher guidence



Fig 1.13 A felicitation ceremony for teachers



Answer the questions below based on the pictures given above. (Get the assistance of the subject teacher for this purpose.)

- i. What are the advantages you get as a student by participating in the above functions?
- ii. Write an article to a wall newspaper about the contribution made by your school for the development of your character as a student.
- iii. On the topic "The school is like a mother protecting us", write a few verses or an article to the school magazine.

As a student you should have noble objectives for your success in life. It is very important that these objectives are good and fruitful. Inculcation of wholesome aims contributes not only for you but for the social progress as well. What types of wholesome aims should you possess for the success of your life as a Grade 6 student?

- ★ Obtaining over 80 marks in each subject.
- ★ Cultivation of leadership skills.
- ★ Getting the opportunity to participate in sports on behalf of your school.
- ★ Development of the ability to use second languages in addition to mother tongue.
- ★ Development of the ability to use the computer.

If it is difficult to achieve these goals, alternate paths should be used where necessary. When one path is closed, another path will open for you. What you should do is to be vigilant in that regard. Sometimes, when pursuing goals, we may encounter challenges or make mistakes. In order to face such situations it is necessary that, we develop qualities such as self-confidence, will power, interest, commitment, as an interest in minimizing our weaknesses.

Actions that can be taken to achieve your goals

- Read supplementary books related to subjects.
- Watch educational programmes.
- Proper use of textbooks.
- Exchange knowledge and experience.
- Improve inborn talents by engaging in sports and co-curricular activities.

1.4 Let us work to a plan

Planning is essential for life. Planning is the implementation of segments of tasks within a time-frame in order to carry out the task more effectively. Learning to perform one's tasks orderly and systematically, is very important for a student both at home and school.

What can be done to getting up in the morning and going to school at the proper time?

e.g - Before going to bed, arrange the books according to the time table, keep the school uniforms ready and get up early.



Diagram 1.6



1. Prepare a timetable of your daily tasks which help you as a student to get the maximum use of time available.

Given below are the characteristics of a student who is systematic and those of a student who is unsystematic.

Systematic	Unsystematic
Works systematically	Neglects essential steps
Makes maximum use of time	Habitually late
Achieves one's goals	Possibilities for regret
Free from mental stress	Works under mental stress
Wins challenges easily	Difficult to face challenges

Assisting planning and implementing of cleanliness of the school and classroom.

Given below are some points which you should pay attention to. Prepare a program that can be carried out in order to keep the classroom tidy and orderly.

- * Survey of the material available for use in the classroom.
- ★ Identify and make a list of shortages.
- ★ Collect suggestions to maintain proper cleanliness and order.
- **★** Prioritize suggestions.
- **★** Programme and implement the suggestions.



Taking the above points into consideration, prepare a program to be implemented in order to maintain the front area of Grade 6 classroom in a pleasant manner.

By working according to a plan, on various occasions, in the school or in the classroom, that task can be performed with greater success and minimum oversights.

Form into several groups, select one of the topics given below and prepare a suitable plan.

- At a sportsmeet
- At a felicitation ceremony for teachers
- At a prize-giving
- Children's Day commemoration

At a concert

School Culture

The rules and regulations, traditions, customs and emblem representing the school are part of the school culture.

Reasons for the need of rules and regulations to a school

- ★ To build a good learning environment in the school.
- ★ To administer the school systematically.
- ★ To make disciplined students.
- ★ To safeguard the rights of the school community properly.
- ★ To safeguard the identity of the school.

When taking the above into consideration, you will realize that the rules in the school are there for your own benefit.

In order to conform well the rules of the schools, you have to master them. Loyalty will safeguard your dignity. As a student you are entitled to numerous rights. To enjoy the rights properly and to perform your duties with that regard safeguarding the rights of your fellow student, you are to adhere to the rules and regulations of the school. If you are law-abiding it contributes to the well-being of the school.

A few rules and regulations of the school regarding students

- Attend school regularly.
- Arrive at school in time.
- Dress in the school uniform.
- Stay in school during school hours.
- Follow the time table during studies.
- Be obedient to the principal and teachers and respect them.
- Be obedient to leadership.
- Safeguard the traditions of the school.

Traditions observed in the school

Customs and conventions that have existed in the school systems for a long time are considered traditions. Traditions, rules and regulations in the school are very important. Therefore, you should be aware of the traditions that are followed in the school. You should be familiar with these traditions. There are traditions unique to your school followed at the morning assembly and at the end of session.

There are traditions observed from a long time on the tailoring of the school uniform. At school prize giving, at inter-house sportsmeets, there are traditions unique to each school. Discuss with your subject teacher, and understand the traditions that are followed in your school.

Importance of safeguarding traditions

- Building discipline in students.
- Producing a group endowed with self respect.
- Safeguarding the identity of the school.
- Handing them over to the future generation of students.



- Write down two rules and regulations and two traditions of your school.
- Prepare a code of rules suitable for your class.

Emblems representing the identity of the school

Motto

The motto of the school is designed as an example in moulding the lives of students.

Discuss the meaning of your school motto. Make your school motto an example for your life. It will serve you to make your future a success.



- Write out the motto of your school.
- Explain its meaning in brief.

School Crest

The school crest is important as a symbol representing the identity of the school.



Symbols and colours are used for the school crest. Symbols like the oil lamp, the sun are included in most school crests.

Pay attention to the colours and symbols in your school crest. Discuss them with your teacher.

Situations where the school crest is used

- School uniform
- Stationery of the school
- Books and publications of the school
- To imply the ownership of the school
- To denote the identity of the school



- Produce a model of your school crest using material easily available to you.
- Explain what the colours and symbols in it stand for.
- Trace instances where the crest of your school had been used.

School Flag



Fig 1.14

The school flag is another symbol that represents the identity of your school. The school flag comprises of various colours and symbols. You may have seen that certain school flags are designed including the school crest and motto.

The colours and symbols in a school flag have been used in order to represent various ideas. Inquire from your teacher what the colours and symbols in the flag of your school represent.

Situations when the school flag is used.

- At the morning assembly of the school.
- At the inter-house sportsmeet.
- At other functions held in the school.

The way to postures when the school flag is raised.

- One should face the flag standing at attention.
- Raise the school flag with dignity.
- Everybody should join in singing the school anthem.

As the school flag is a symbol representing your school, it should always be the focus of your respect.



- Draw your school flag.
- Name the colours and symbols in it and describe in short what they represent.

School Anthem

Every school has a school anthem. It is a symbol that denotes the identity of the school.

The mission of the school anthem

- Generate views in the minds of students regarding the service rendered to the nation by the school.
- Develop respect, pride and love for the school.
- Depict the identity of the school.

Recall your school anthem and its meaning. In most school anthems it can be noticed that the school is addressed as " Mother ".

Instances where the school Anthem is sung

- Commencement of school.
- On special functions of the school.
- At inter-house sportsmeets.

Recall instances where the school anthem is sung in your school.

The way and the posture to sing the school anthem

- Singing the school anthem to the tune.
- Singing the school anthem in a manner to show pride and respect.
- Standing at attention.
- Not to be involved in any other task when singing the school anthem.

Train yourself to sing the school anthem to tune, standing at attention.



- Write the meaning of your school anthem, in simple language.
- Quote the words in your school anthem that imply good qualities like unity, service rendered by the school to society.
- Collect the anthems of two of your neighboring schools and discuss their meanings with the help of your teacher.

Vision of the school

Given below is the vision of a school. Read it well. Try to understand its meaning.

Vision of our school

Gifting to society a set of students, endowed with wisdom and abilities.

Discuss with your teacher the "Vision" of your school and try to understand its meaning.

You will realize that the "Vision" expresses its aims it proposes to achieve in the future.

When you complete your education well and enter society as a good citizen, the "Vision" of the school is achieved.

(Mission Statement)

Consult your teacher and find out where the mission statement of your school is displayed. Read the mission statement well and note it down in your exercise book. Get the help of your teacher for its meaning. It is you, students who receive the service of the school. The mission performed by your school for you is expressed in the mission. When that mission is successful, the ability to gift good citizens to the country is achieved.

The service rendered by the school to society is immense. Given below is a statement highlighting its value and importance.

"The opening of a single school results in closing one prison"
This expression states that the school gifts good citizens to society.



- Extract the vision of your school according to the instructions of your teacher and note it in your exercise book. Inquire about its meaning.
- Inquire from a friend of yours studying in another school about the "Vision" of that school and note it down in your exercise book. Inquire about the meaning.

School Uniform

The school uniform is very important because it represents the culture of the school. A uniform is used by all students in schools. Every year the government provides material free to students for their uniforms.

Each school has a uniform specific to it. And also, it helps represent the identity of that school.

Tailoring of the uniform according to proper standards is not only the identity of the school but it is also the law. Similarly, it not only represents the identity of the school but also displays an appearance of uniformity among students.

What the uniform expresses is the identity of your school. Therefore, once you are dressed in the uniform of your school, you have to safeguard its honour.



• Draw a picture of your school uniform.

1.6 Let us do our duties and accept our responsibilities while enjoying our rights

As a member of the school community, everybody in the school takes action to ensure that you get the rights below. These are your rights as a member of the school.

- The right to education.
- The right for the development of one's talents.
- The right to security.
- The right to equality.
- The right to express one's ideas.
- The right to associate with one's peers in school.
- The right to safeguard one's identity.

As a student you have the right to be provided with all facilities necessary to carry out your educational activities. The government provides additional things to safeguard your rights and for the development of your abilities. Here are some examples.

- Provision of free education.
- Provision of free school textbooks.
- Provision of free uniform material.
- Provision of laboratory facilities.
- Provision of sports materials.
- Provision of library facilities.
- Provision of computer facilities.
- Provision of language labs.

While enjoying your rights, you should pay attention to meeting your responsibilities. Meeting your responsibilities in this manner results in further confirmation of your rights.

Education is a right of yours. Being properly involved in your educational activities, being disciplined, being law-abiding, working on par with other students, are your duties. Similarly, acting so as to

safeguard the rights of other students, is one of your duties. Prevention of your friends from involvement in undesirable activities is not only your duty but also your responsibility. Similarly you are expected to protect the school properties as it is your duty.

Being obedient to teachers and respecting them are responsibilities of yours. While you have the right to security within the school, it is your duty to safeguard that rights of other students.

Contributing to the protection of the environment you live in is a duty of yours. You should take interest in keeping your classroom clean and tidy. Similarly, you should contribute to the maintenance of a clean school environment.

The school community is a diverse community. The school society is made up of students of various age levels. There are students who are older than you as well as students who are younger than you studying in your school.

Similarly, there will be students who belong to different ethnic groups studying there. There could be students of various religions studying. It is most important that you consider them as children of the same mother and treat everybody with a sense of brotherhood.

In spite all such diversities, all the members of the school community are entitled to equal rights. Acting in a manner that safeguards the rights of everyone is a duty you have to carry out.



• Complete the table below with the guidance of your teacher. (An example of a duty related to a right has been provided.)

Your rights as a student	Duties related to these rights
Presenting one's views	Respecting the views of others.
Receiving education	
Being secure in school	
Improving one's abilities	

1.7 Implementing duties between teachers and students

The existence of cordial relations between teachers and students greatly influences the success of the education of students. Your commitment in the implementation of your duties by your teachers contributes to the maintenance of teacher-pupil relations at a level of excellence.

Your duties by your teachers

- ★ Involvement in your studies with commitment.
- ★ Helping and supporting when and where necessary.
- ★ Accepting the advice and instructions of your teachers and acting accordingly.
- ★ Behaving decently.
- ★ Respecting and being obedient to the teacher.

Duties and responsibilities of teachers by their students

Functioning with commitment to provide you with a good education is the most important responsibility of your teachers by you.

Making all of you good, virtuous students is the duty and responsibility of teachers. For this purpose, your teachers would be giving you a lot of advice. The objective here is the development of the skills necessary to spend a wholesome and good social life in the future.

Your teachers will also take action to ensure your security and safety. Your conformity to such action will ensure your safety and security.

Similarly, your teachers will take action to provide you with guidance and advice in the solution of the problems you face in your day to day life.

It is possible that in your pursuit of activities related to your education you have to face certain problems. Similarly, even in the pursuit of your day to day activities in life, there can arise situations that are problematic. Even in such situations, your teachers will provide you with guidance and advice on how to face them and overcome them.

It is your teachers who spot out your talents and make a tremendous effort to sharpen them for you and introduce you to society. Therefore, it is your duty to determine to safeguard the honour and dignity of your teachers, avail yourself of their services and become an effective individual for your country.

The responsibilities of students by their peers in school

As a member of the school community, you should pay attention to perform your duties and responsibilities by your peers in school.

Co-operation, equal consideration for the others, engaging in good deeds, helping in need, caring for the younger students and maintaining good behaviour as a model for them are your main responsibilities.

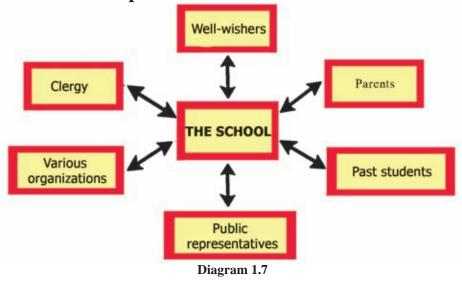


- List the duties that you have to carry out for your teachers.
- Make a list of responsibilities you owe to your colleagues.

1.8. The bond between the school and society

The school is considered an essential institution that takes action to satisfy the needs anticipated by society.

Various relationships that exist between the school and society



There are various groups of people and organizations that maintain good relations with the school. The school maintains good relationship in numerous ways with these groups. The diagram above contains such relationships.

When mutual relations are maintained between the school and society, service is rendered by society to the school and by the school to society

- **★** Producing good citizens
- ★ Improving literacy of the public
- **★** Training of future leaders
- ★ Providing education to children and guiding them to lead a good life
- ★ Transforming children into law-abiding individuals
- ★ Exhibiting children's talents
- ★ Giving messages to the community
- ★ Providing resources in the school for the needs of society

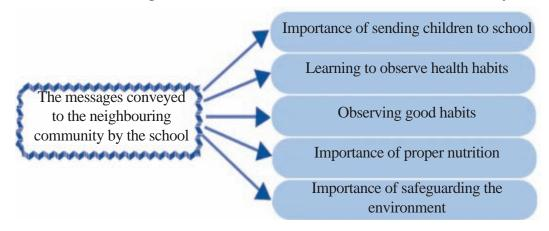


Diagram 1.8

Services rendered by society to the school

- ★ Assisting in the development activities of the school.
- ★ Safeguarding the property of the school.
- ★ Getting the services provided by the neighbouring organizations.

- ★ Participating in the various festivals of the school.
- ★ Taking action to have the cultural heritage and social values introduced to the school curriculum.
- ★ Educating the school on good hygienic methods and modern technological techniques.

Let us learn about ways in which the school maintains relations with the community

Action is being taken, under the ongoing school development programs to get the other people associated with the school to join the internal staff for the development of the school.

Their goals are as below:

- ★Provide a good education to all
- ★Inculcate the positive feeling of "School is ours" among the students, teachers, principal and the community.
- ★ Optimum use of resources.
- ★ Identify the particular needs of every student.
- ★Ensure flexibility of the activities of the school

(School Development and Management Committees have been appointed to achieve these goals.)

School Development Committee

This committee comprises, the representatives of past students, parents, academic staff and a representative of the zonal education office. The principal is the presiding member of the committee

The objective of this committee is to develop the school through receiving and using necessary resources. This provides opportunities to build up relationships between the school and the community and share the experience among all. The issues prevailing are resolved by self - motivation and self-direction by all.

Past student's society and well-wishers

It is essential for the development of a school that it maintains constant relations with its past students. Through this, close relationship is developed between the principal, staff and the present students. Past students can be useful to the school in numerous ways like in obtaining school buildings and equipment, provision of mid-day meals for students, advisory services, obtaining support for festivals held in the school etc. As such, every school takes an interest in the development of these relations.

Parents, past pupils and well- wishers make a contribution for the development of the school by providing contributions and involving in tasks like shramdana campaigns, assisting in the maintenance of the cleanliness of the school, its beautification and repair of the premises. All these relations are mutually useful to the school and the neighbourhood community.

Maintaining relations with representatives of the public

Funds necessary for the sections of the school that require improvement and acquisition of equipment are released by the Central Government and the Provincial Council on the recommendations of the people's representative. By getting people's representatives to associate with the school the opportunities for the development of the school increases.

Service rendered to the school by society



Fig 1.15
A shramadana campaign
in a school



Fig 1.16
A medical clinic conducted in a school.

For the school - community relations to continue well, the school should remain open to society. For example,

- Use of the assembly hall of the school, grounds buildings for community services.
- To conduct health camps.
- Education of the community regarding contemporary health, social and environmental problems through educational campaigns.

How the community is harnessed for the activities of the school

- 1 Utilization of physical resources that can be obtained from the community for the development of the school.
- 2. Obtaining the services of various resource persons endowed with knowledge and skills for the development of the school.



For example, inviting the ayurvedic physician of the area to the school and educating the students on traditional cures and medicines.

The schools which have a safe and clean environment and sanitary

facilities are considered as the child-friendly school. There, everyone respects each other's rights. Everyone receives equal respect despite their economic problems, disabilities, diseases, race and religion. Such schools that safeguard children's basic rights can be identified as the child-friendly schools.

Features of child-friendly schools

- ★ Provided with water and other sanitary facilities
- **★** Have a safe learning environment
- ★ Have a pleasant class room environment

- ★ Have a student-centered learning and teaching system
- ★ Teachers willingly change their teaching methods to meet the difference of the students
- ★Get the support of the community in the planning and managing school affairs

Every child is a special child. The Child Friendly School shoulders the onerous task of maximising the special potentials of their students to produce and gift to the country human resources essential for the development of the land.

Quoted from: Child Friendly School, Primary Education Branch, Ministry of Education



- 1.) Prepare a handout for the education of the community, based on your investigation of human activities that promote destruction of the environment of your region.
- 2.) There are two groups from which the contribution of society can be obtained; Past Students' Society and Parents' Circle.
 - I. Write three tasks that the Past Students' Society can perform'
 - II. Write a short description of the service rendered to the school by the Parents' Circle'

SUMMARY

Having studied this unit you would have understood the following.

- That self understanding and management contribute to the development of characters.
- The importance of the school culture and adherence to it.
- Your duties and rights as a member of the school.
- That it is possible for the mutual co-operation between the school and the community outside be made to contribute to the development of the school and the community.
- That the co-operation of the community outside can be obtained for the benefit of the school.

The Region We Live in

Sri Lanka is an island blessed with beautiful gifts of nature. Its fertile land, valuable natural resources, conducive climate, decent people and its proud history generate immense pride in us. When thinking of the region you live in, you may have the good fortune to claim that it is gifted with one or more of the assets mentioned above.

This chapter will guide you to study about where your area is situated and the institutions and the people that/who help you.

The location of the region we live in and its administrative system

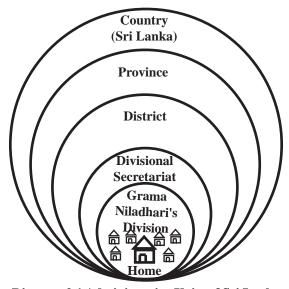


Diagram.2.1 Administrative Units of Sri Lanka

Let us get to know the Grama Niladhari's Division

According to the administrative divisions of our country, the smallest administrative unit is the Grama Niladhari's division. By joining one or more villages the Grama Niladhari's division is made. The officer in charge of this is the Grama Niladhari. He functions as the officer maintaining liaison between the people of the village and information.

40



★ Complete the table below.

1. Grama Niladhari's Division your		
belongs to	Name:	•••••
	No:	•••••
2. Grama Niladhari's Division your	school	
belongs to	Name:	•••••
	No:	••••••

Divisional Secretariat our region belongs to

The administrative unit developed by joining several Grama Niladharis' divisions is the Divisional Secretariat. Its head is the Divisional Secretary. He/She is the authority responsible for all the official activities of all the Grama Niladhari Divisions in his region of authority, with the government.



★ What is the name of the Divisional Secretary's Division your region belongs to?

District to which our region belongs

The administrative unit developed by combining several Divisional Secretariat Divisions is called a District. Its head is the District Secretary. There are twenty five Administrative Districts in our country and the region you live in belongs to one such Administrative District. Figure 6.2 is a map of Sri Lanka showing the Administrative Districts.



Fig: 2.1 Administrative Districts of Sri Lanka



★ Based on the map above, mark on a map of Sri Lanka the district to which the region you live in belongs.

Province to which we belong

Sri Lanka comprises of nine main provinces and each province is made up of several districts. Map No. 2.2 shows the province – wise division of Sri Lanka. Using it, identify correctly the province in which the region you live in, is located.

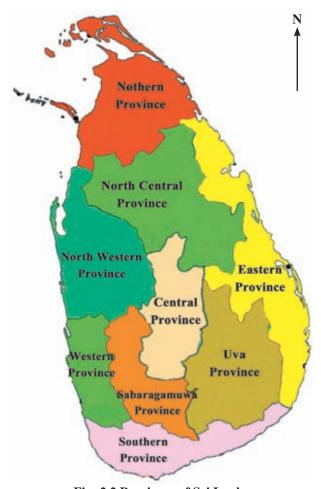


Fig: 2.2 Provinces of Sri Lanka



 Based on the administrative units you learned about, describe correctly the location of your province.

The physical resources in our province

Physical resources are made up of two main parts. That is, as natural resources and resources that are not natural. The sunlight we receive, fresh air, clean water, soil, hills, valleys, plains, jungles, beaches, rivers, waterfalls, lagoons etc are among the natural resources.

Resources created by man are resources that are not natural. Buildings, vehicles, equipment etc are examples of these. Figure No. 6.4

shows a few of our physical resources. Since these are essential for man's existence, it is your greatest responsibility that they are safeguarded as life itself.



Fig: 2.3

A large number of resources can be seen in the region we live in. Sunlight, air, water, the earth, buildings are some of the resources common to all the areas. However, there are some resources which become unique to a particular area. For example, rivers, streams, forests, waterfalls, mountains, plains and minerals etc.



- Prepare a document on the main physical resources to be seen in your region.
- Prepare a creative hand—out containing information on the resources identified by you.
- Observe well the flora to be seen in your region and complete the table below.

Names of the types of trees	Special characteristics
1	•••••
2	•••••••
3	•••••
4.	•••••

• Observe the animals always seen in your region and prepare a document about them.

• Let us use the resources in our region effectively.

Several of the uses of physical resources are given below.

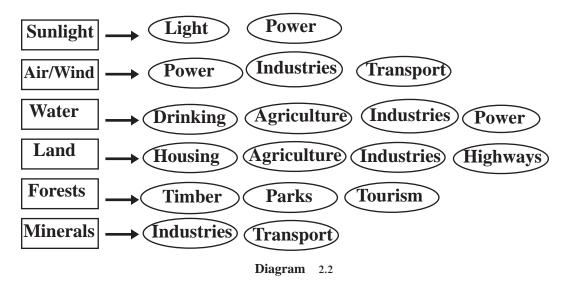


Diagram 2.2 shows how physical resources are utilized for personal, social, socio-economic needs of the neighbouring region.

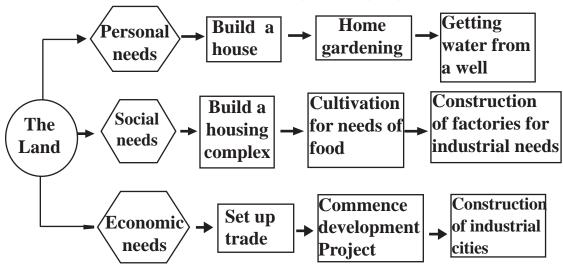


Diagram 2.3

Photographs under fig (2.5) shows that several physical resources in the region around us are employed for human needs.



Fig: 2.4

Recall instances where various physical resources are made use of in your region. Recall that they have to be made use of most effectively and frugally as a matter of extreme importance. Just as bees collect honey from the flower without harming it, it is the duty of man that he uses the resources gifted by nature so as to cause them no damage. In order to ensure the existence of a conducive environment, this is essential.



★ Complete the table below based on the physical resources in your region that you make use of

Resource	Purpose for which it is made use of
• The Land	
• Water	
• Minerals	
• Other	

Let us conserve resources

The physical resources in our region perform an immense service for the existence of man and to satisfy his needs. Therefore, it is our duty to safeguard them for the well-being of the environment and to hand it over to future generations. A number of problems have arisen due to the improper use of the land, air, water, rivers, streams, forests, wild life etc by man. These problems pose a threat not only to the existence of man as well as to the existence of the environment. Therefore, it is important that we think of the service physical resources render to man and inculcate positive attitudes to their conservation.

Procedures that can be followed to conserve physical resources

- Conservation of forests
 - eg. Planting trees
- Making maximum use of resources
 - eg. Reuse, recycling
- Minimizing wastage of resources
 - eg. Water, electricity, fuel
- Soil conservation
 - eg. Building bunds, drains for water to flow down
- Refraining from adding non bio degradable material to the soil. eg. Polythene
- Avoiding burning of waste
 - eg. Straw, plastic

- Filling up of locations where minerals have been mined. eg. Filling in earth quarries, filling of gem mines.
- Use of alternate materials eg. Concrete in place of timber, plastic



- Select one physical resource in your region and suggest actions that can be taken to conserve it.
- Present in the form of a poster or drawing the above activity implemented according to your suggestion.

Our human resources

People living in the area are a resource to us. Man becomes a human resource by developing his intellectual as well as his physical abilities. In our area a number of such resources can be identified.

A multitude of resources like farmers, teachers, doctors, nurses, masons, carpenters, engineers including technicians and mechanics, government workers, researchers and scientists, aesthetes, media people, athletes etc help us.



• Identify the human resources seen in these photographs and name them.









- Identify the human resources living in your area and prepare a document.
- Prepare and present a table containing the human resources in your area and their uses.

How the value of the human resources can be increased

From birth, man is endowed with certain abilities. They can be identified as intellectual abilities, physical abilities, social abilities etc. It is important that man's inborn abilities are improved and that they are formally practised. For this purpose various courses and training programmes are implemented in the society around the area. Through these the individual can improve one's abilities and develop the ability to build up the vocational world around him.

The diagram below shows the uses obtained by training human resources systematically.



Diagram - 2.4

Regional economic affairs

The people in your area have different kinds of occupations' Most of them are based on the resources of your area. There are people who engage in agriculture basing it on the land. At the same time you may find some people who engage in many other industries based on the various resources in your area. These industries provide different types of products to the market.

You may find the persons who engage in poultry, business and other occupations in your area. Think about the economic activities in your area.



- Get to know about the institutes that conduct professional development courses in your area.
- Prepare a document containing the training courses conducted by these institutes.
- Prepare a poster containing the information above and display it in the classroom.
- Complete the following table.

Resources in the area.	Products related to resources	Professions related to products
e.g: clay	bricks	brickmaking
1		
2		

2.2 Living co-operatively with the people of the area

From the origin of human society, man did not have enough courage to face various challenges such as hunting animals. He neither had sharp vision, sense of smell, strong arms and jaws that are needed for hunting animals, nor sharp canine teeth or nails. He was not extremely capable of running, swimming, flying and climbing trees. Therefore, he needed the others, assistance in search of food and find protection.

When people started living co-operatively, human society emerged, and their co-operative existence caused building up of a developed human civilization.

You also have worked co-operatively with your neighbours and villagers. For instance, co-operativity can be seen at shramadana campaigns, religious festivals, funerals and at sudden disasters. The support of others eases the work at the workplace and the school.

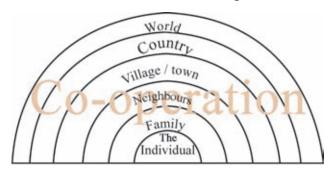


Diagram 2.5

According to the diagram above, you would have understood that co-operation spreads across a wide range.



Fig: 2.5 Situations where people work in co-operation in the area



- Write three situations where people in your area work in co-operation.
- Out of them, select one and write a short play and produce it along with your friends.
- All of you in the class get together and carry out a co-operative activity for the benefit of your school. Discuss your experience with the other students in the class.

Uses of working in co-operation



Diagram.2.6



• Discuss in your class the qualities developed through working co-operatively, based on your experience.

2.3 Those who help us

When living in society we need the assistance of outside individuals and institutions in order to fulfill our needs. Several institutions and service providers are active in society for these purpose.



- ★ Prepare a document on the government officers who provide various services for the people of the area you live in.
- ★ Design a poster on the services provided by a selected few of these officers.

Given below is a description and services of six government officers who help you. Understand it and name the relevant officer.

The officer who performs a number of services like confirming the residence of villages, distribution of state relief, taking action against illegal activities, collecting necessary information regarding residents is

•••••

The officer responsible for the control of infectious diseases, heath inspection of students, informing people regarding health / medical clinics, implementing inoculation programs etc. is

The officer who makes arrangements to provide relief funds, conducts programmes to uplift the status of life of poor people, conducts projects to develop villages is

•••••

The officer who gives advice on protecting maternal and child health, conducts nutrition programmes for children, gives inoculation at maternal and children's clinics, is

•••••

The officer who assists you by protecting the rules and regulations enacted by the government, protects peace, arranges assistance in sudden disasters, is

•••••

The officer who helps you by delivering letters and parcels sent to you, delivers election cards etc is

•••••

Institutions that help us

In the area you live in, you can notice a number of government and non-governmental institutions that assist in the satisfaction of public and official needs of the people. Let us study the services of a selected few of them.

Divisional Secretariat

All the services rendered by the government for the public living in the respective area can be obtained from this institution. Several examples of these are given below.

- Issue of Birth Certificates
- Approval of Grama Seva Certificates
- Issue of licenses eg: felling of trees, transport, income licenses, state land licenses, environment permits
- Provision of relief
- Implementation of relevant activities regarding payment of pensions
- Issue of identity cards



• Inquire from members of your family about the services they got from the Divisional Secretariat and note them.

Local Government Institutions Municipal Councils

An extremely complex urban region is known as the municipality. There are several such regions in our country. Examples of these are Colombo, Kandy, Jaffna, Kurunegala, Nuwara Eliya, Dehiwala Mt. Lavinia. The head of a Municipal Council is the Mayor. Given below are a few services rendered by the Municipal Council.

- Cleaning and maintenance of streets
- Reconstruction of water–ways and removal of garbage
- Maintenance of the markets and public health
- Maintenance of playgrounds, libraries and parks
- Construction and maintenance of public amenities
- Maintenance of street lights



- ★ Write down the name of the Municipal Council close to you.
- **★**Out of the services below select the services provided by the Municipal Council and mark (□) in the box against it

 Provision of transport facilities 	
• Cleaning and maintenance of the streets of the city	
 Removal of garbage, protection of public health 	
 Construction of buildings 	
 Maintenance of public markets, city parks, libraries 	
 Provision of lighting and water service to public places 	

Urban Councils

Urbanized regions which are less in population and complexity are called Urban councils. The head of each urban council is a chairman. Given below are a few of the services provided by the Urban Council.

- Provision of public health services
- Maintenance of libraries, sports grounds, parks, public toilets etc.
- Systematization of water supply and drainage.
- Control and maintenance of streets and public buildings.
- Disposal of garbage, cleaning of the city.

Village Councils

Semi urban areas and rural areas that do not come under Urban Councils belong to Village Councils. Given below are a few of the numerous services rendered by the Village Councils:

- Construction and maintenance of roadways in one's region of operations.
- Improvement and implementation of bathing ferries, trade centers.
- Disposal of garbage and cleaning of streets and roads in the area.
- Approval of building construction.
- Maintenance of social welfare activities.



★ Inquire about the services rendered by the Provincial Council situated close to your home or school and complete the information below.

• Name of the Provincial Council:		Council	Provincial	Vame of the	•
-----------------------------------	--	---------	------------	-------------	---

• If the services below are provided by the Provincial Council to the public mark (☑) if not mark (☑) in the box provided.

1	
Cleaning and maintenance of roadways	
Proper disposal of garbage	
Collection of taxes	
Lighting of streets and public places	
Maintaining libraries and pre-schools	
Charging trade taxes	

Hospitals



Fig: 2.6

The hospital is the main institution that provides its services twenty four hours of the day for the provision of the health of the public. Doctors, nurses, as well as the entire staff of the hospital provide an efficient service in order to provide relief when one is struck by disease or has been the

victim of an accident. Government Hospitals provide all these services to the public free of charge. Government allocates a large amount of money for providing these services.

Services rendered by places of religious worship









Fig: 2.7

People of various ethnic groups live in Sri Lanka. As such there are different places of religious worship in our neighbourhood.

It is a pleasure to hear the pirith chanting from one side of the country while hearing the

echoing sound of Holy Koran from another side. Same as we hear the choirs from the church and the jingling bells from the kovil nearby. This is religious co-exsistence and the identity of our country; Sri Lanka.

Services provided by places of religious worship

- ★ Provide knowledge of the Dhamma.
- **★** Disciplining by teaching ethics.
- ★ Conduct religious rituals, services, offerings.
- ★ Blessing in order to make personal life successful.
- ★ Help cultivate spiritual values.
- ★ Provide leadership at weddings and bereavements
- **★** Provide leadership in public activities.
- ★ Take the lead regarding national needs.
- ★ Provide advice and blessings
- ★ Ensure inter-racial unity.



★ Prepare a register of the various places of religious worship in your area.

- ★ Give several examples of services provided by the places of religious worship in your area.
- ★ Together with the other students in your class and organize a cleaning campaign or shramadhana to cater to the needs of a place of religious worship in your area.
- * Societies and associations in our area

Societies and associations in society take action to cater to the social, economic, cultural and environmental needs of the people. These can be classified as Government, Non – Government, voluntary societies. Examples of a few such societies are given below.

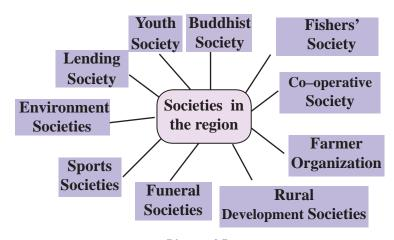


Diagram.2.7

The office bearers and members of all these societies work in order to satisfy the common needs of the people of their area. Through these societies a large number of services like the development of mutual goodwill between the people, working in co-operation and understanding, solving common problems etc. are provided.



- ★ Name several societies that the people of your area have set up
- ★ Select one of these and explain the services provided by it to the public.

Services Provided by the Societies in the Region

Society	Services Provided
Co – operative society	Subsidized trade/ Purchase of agricultural material
Farmer societies	Provides advice/ Provide subsidies/ Provision of welfare services
Fishery societies	Purchase/ Provide welfare services
Rural Development societies	Development work in the area
Funeral societies	Funeral services/ Provision of welfare services



- ★ All the students of your class get together and set up a Children's Society.
- ★ Through the Children's Society you set up, implement a program for the improvement of the abilities and talents of students in your class.

Duties of the institutions that provide us with services

- Proper provision of one's services
- Functioning efficiently
- Provision of correct advice and guidance
- Acting without being bias
- Functions so as to be fair by everybody
- Being friendly when working with the people
- Avoiding wrong doing in what one does

Duties of us who receive services

- Payment of taxes correctly
- Providing necessary participation, when rendering service
- Following advice and guidance, correctly
- Protecting institutions and the property of institutions providing service
- Avoiding obtaining services through improper means
- Maintaining friendly relations with service providers
- Appreciating services provided by them and provide recognition for the service



• Select an institution that provides services to your area and discuss the duties due from you for such service.

Summary

When contributing to the development of the country, it is very important to have good awareness of the area we live in, we identified the Grama Niladhri's division, Divisional Secretariat, district and the province we belong to. We were able to identify the physical resources and how they can be used in the social and economic needs and how to economize them. Human resource is the most precious resource and it can be divided as intellectual and physical abilities. We can develop its quality through training.

The economic affairs in the region can be divided into agricultural affairs, industrial affairs and services. Most of the time, these affairs are based on the human and physical resources of the region.

Co-operative living of the people in a particular area contribute to the advancement of both region and the family. There are many examples of such occasions, where the work becomes easy resulting in many advantages.

There are many individual and group organizations which support the people. Religious institutions, public institutions and provincial councils are very important. Government officers and many others have been involved into that network. Many needs of the area are fulfilled by this. These institutions and people help the general public in the social and economic affairs and spiritual development. Apart from these institutions various associations and committees also help the people in their needs. The institutions and the individuals who receive the services should perform their duties. By studying this chapter you can understand that through inter relationship we can expect the development of individuals as well as society.

A Good Citizen

Both Personal and social development contribute to the development of the necessary qualities of a good citizen. Among the qualities that should be inculcated for this purpose, use of decent language and good behaviour are very important. We find both good and bad in our society. Good citizens always add qualities to lives. The responsibility of a good citizen is to protect the resources of the motherland and dedicate oneself to safeguard its dignity.

Apart from the qualities mentioned above, being loyal and righteous are also considered virtuous. We should identify these qualities and add them to our lives. Then we are able to show the world that Sri Lanka is a country of virtuous citizens.

3.1. Practicing polite language

You get the opportunity to associate with friends in your class room as well as in your school. Similarly you have to associate with various types of people at home as well as in society. Think about the people you associate with. Remember how you got to know each other. You may have asked their name, village, age, siblings and many more details and vice versa. You may remember how you talked to them using very pleasant words. It is possible that the good relationship between you and them would have been based on those polite and pleasant words. If you had not used such words, there would not be such a good relationship. If it is so, you would have only a few friends. To be a good friend among friends and to win the hearts of your family members as a virtuous individual, you should practice polite language.

Features of polite speech

- ★ Discipline in speech
- ★ Express clear and correct ideas.
- ★ Respect others

- ★ Adopt correct posture when speaking
- ★ Listen to others and speak patiently
- ★ Do not misuse language
- ★ Maintain eye contact when speaking.
- ★ Identify where to talk and where not to

If you use language knowing the person whom you are going to speak to and what the situation and place is, you will be able to achieve successful communication.

Language should be used to suit the individual and place

- According to the situation.
 - **★** Weddings and Receptions
 - **★** Sports and special functions
 - **★** Funerals
 - **★** Debates and discussions
 - ★ Public speech (radio, television, newspapers, magazines, amplifiers)

According to the place

- * Religious places (temple, mosque, church, kovil)
- ★ Home, school, road, bus, train
- ★ Mass communication (radio, television, newspaper, magazine, loud speaker)

• According to the individual.

- ★ Clergyman, Priest
- **★** Parents
- **★** Teachers, elders
- ★ Friends, visitors

There are many advantages you derive get when you use polite language and also disadvantages. There are many occasions where you are not practicing it. Read the following table and think whether you have had the same experiences.

Good in polite language

- Receive others' respect
- Good connections.
- Improve leadership qualities.
- Be able to win the hearts of the others.
- Be able to build up good personal contacts.
- Get more opportunities to gain benefits.

Bad in impolite language

- Disturb personal relationships
- Become isolated in society
- Lose friends.
- Economic loss.
- Lose opportunities to be a leader.

ඇනුම්පද නොකියමි බැනුම් කැත බස් නොකියමි නිකම් බස් නොකියමි තරම් පමණට වදන් තෙපලමි

(සිරිත් මල්දම ~ ගුරු මුහන්දිරම් පෑම්. පෑල්. සිල්වා)

சுடு சொற்கள் சொல்லமாட்டேன் ஏசுவதாய் இழிமொழிகள் சொல்லமாட்டேன் பொருளில்லா பேச்சுகளைப் பேசமாட்டேன் அளவுக்கு அதிகமாயும் பேசமாட்டேன்

சிரித் மல்தம - குரு முகந்திரம் எம். எல். சில்வா

Shall not utter abuse No insults utter I Play with idle talk Shall utter words that suits my status

(Translation- Sirith Maldama - Guru Muhandiram M.L. Silva)



Prepare dialogues for a role play which shows how to communicate politely using appropriate language patterns according to the situations given below.

- * A situation where you speak to a priest about a religious activity in your family.
- ★ A situation where you met a close friend of yours after a long time.
- * A situation where you inquire from the judge of a competition about a problematic situation of it.

3.2. Let us come to conclusions through respecting the views of others.

"We cannot live alone in this society". Therefore we have to build up connections with others and communicate with them. When we communicate with each other we can have good understanding of the other party by listening carefully. It is very important to express one's ideas clearly and let the others to express their own views. When you listen carefully, the speaker will have a pleasant feeling about you. It is possible to come out with opposing ideas when you communicate with each other. But you should have the strength to tolerate them. The other party may have a wider knowledge than you of a particular topic. Then you will be able to create new and useful knowledge through the new knowledge you received. Moreover, the exchange of ideas is very important to maintain good connections with others. Misunderstanding will lead to conflicts. However, the conclusions or agreements that come out of discussions lead to personal and social development.

- Listening is merely paying attention to a sound.
- Active listening is listening attentively and comprehensively.

A person who listens actively, will give one or more of the following responses;

E.g. Questioning, answering, suggesting, approving

By active listening	By not listening actively
Comprehend messages given correctly	Do not comprehend messages correctly
Provide responses according to the	Do not provide expected responses
message	
Build up confidence on one's own self	Possibility to build up doubt and lack of
and on others	confidence
Build up wholesome social	Being isolated without developing social
relationships	relationships
Opportunities are created to come to	Opportunities to come to agreements are
agreements	avoided
Less possibilities for conflicts since	Instead of agreements problems and
conclusions were made by discussions	conflicts arise.
·	

For active listening;

- **★** Use of clear language
- **★** Careful listening
- ★ Listen with understanding

Qualities to be improved in order to develop interpersonal skills through effective communication.

- Presenting one's ideas clearly and appropriately.
- Tolerate others' ideas.
- Appreciate others' ideas.
- Resolution of conflicting views through effective discussion.
- Neutralize the mismatching ideas through effective discussion.
- Let the others express their own ideas.
- Try to draw successful conclusions.
- Express straightforward ideas at the correct time
- Work according to the ideas that came out from discussions.



- 01. Write down briefly the experiences you had to face due to the lack of active listening.
- 02. List out the advantages you have had through practising the skill of active listening.
- 03. Ask one of your elders the story of Kaluwa who went to Marapana (Kaluwa Marapana giya wage) and present your ideas on Kaluwa's listening.

3.3. Let us behave in a disciplined manner



Fig: 3.1

Incident : The bus-train accident

Date : 25th of April 2005

Place : Yangalmodara railway crossing

near the Kurunegala – Alawwa

road

Number of deaths : forty one (41)

Number of injured persons : over thirty five

Reason for the accident: the bus crashed on to the train

when it tried to cross the closed

railway gate

Punishment : Both the driver and the

conductor were sentenced to

death.

You have heard about traffic accidents in Sri Lanka most of the time. You may have seen or heard about these kinds of accidents daily through mass media. Some accidents happen due to the carelessness and indiscipline of people. The above accident in picture 3.1 occurred as a result of the unnecessary haste, indiscipline and ill-mannered nature of the driver. It was reported that the, only child of a particular family had lost his life due to this fatal accident. Many children became helpless with the death of their parents. People who lost their lives and became disabled are precious lives of our country. This shows how the minute act of one person affects the whole society in different ways. Good behaviour of every single person is needed very much for the well-being of the whole society.

What is discipline and good-behavior?

Discipline means acting according to social standards and following the rules and regulations of society.

Well-behaviour is also all about the discipline of a person. It means behaving according to the rules and regulations, constitutions and customs. When there is discipline and good-behaviour one will respect others, love others, apologize and accept fault.

Qualities to be improved to become a disciplined and well-behaved person:

- Follow rules and regulations and customs
- Respect each other
- Respect the values of society
- Kindness
- Humanity
- Cooperation
- Friendliness
- Righteousness
- Patience
- Honesty
- Truthfulness

Disciplined behaviour in the family and society

In the family

- ★ Treat every sibling equally and be attentive to them
- ★ Be obedient, respect and help parents
- ★ Treat respectfully the elders in the family
- ★ Speak politely
- ★ Good Behaviour
- Not interrupting elders' conversations without permission
- Be well-mannered in using mass media such as the radio, television, computer and Internet

In society

- ★ Help the innocent, disabled and elderly people
- ★ Handle public property with care
- **★** Respect others
- ★ Respect every religion
- ★ Display Good behaviour in various types of religious activities
- ★ Decide on the appropriate behaviour and the dress code according to the situation
- ★ Be well-mannered at various functions (national festivals, weddings, funerals)

Life skills to be improved for discipline and good behaviour

On the road

- ★ Follow traffic rules
- ★ Use road with care of yourself and others
- ★ Use the road considering it as public property
- ★ Be patient
- ★ Be an example to others
- ★ Safeguard your dignity through discipline and well-being

In the school

- ★ Engage in studies
- ★ Use the resources of the school with care
- ★ Safeguard the dignity of the school through well-being
- ★ Follow the rules and regulations of the school
- ★ Obey one's teachers and respect them
- Respect the school flag and national flag, and safeguard them
- ★ Polite behaviour (Decorum)

The importance of maintaining discipline and decorum

- ★ Protect your dignity and pride
- ★ Be able to conduct a happy and free life
- ★ Receive the respect and love of others
- ★ Build up national and religious harmony
- ★ Become a virtuous citizen in society
- **★** Become trustworthy among others
- ★ Minimize conflicts in society
- **★** Minimize accidents
- ★ Eschew disgrace and punishment
- ★ Create a peaceful society
- ★ Create a society where the people respect social etiquette



01. List how to behave well in the school, on the road and at home.

3.4. Let us distinguish between the good and the bad

There is good and bad in society. There are good people as well as bad people among the people you associate with. You will gain good from the good people and that of bad from the bad people as long as they become your companions. Sometimes you may find both good and bad qualities in the same person. You can make your future a success through keen awareness of your surroundings. Let us see what are the good deeds which lead you to a successful future and what are the bad conducts you should avoid.

The good in society

Their results

Education	Gain knowledge
	become a scholar
	foundation for a good life
Study your religion	Lead a disciplined life-style
and follow it	Mental awakening
	Become a prestigious and restrained person
Follow good health habits	Become a healthy person
and lead a healthy life	
Select an appropriate	Receive honour from society
dress code	Can stay relaxed
Use mass media	Save time
(Telephone, Internet,	Gain pleasure and knowledge
Print and visual media)	Polish up the way of thinking
carefully	Update knowledge
Associate with good	Can share sorrow and joy
friends who stay all the	Can get examples and advise
time with you	Protection
	Honor from society

Let us identify the bad conducts in our society

- ★ Not having a good education
- **★** Company of bad friends
- ★ Ignore religion
- **★** Misled by commercials
- ★ Adherence to blind faith.
- ★ Practice ill mannered behaviours.
- **★** Commit illegal acts.
- **★** Use culturally inappropriate fashions
- ★ Use of harmful food
- ★ Listen and watch rubbish programs and videos on the internet and other mass media.
- ★ Earn through illegal industries
- ★ Addiction to liquor, drugs, cigarettes and associate with those who are addicted to them.

Some possess both good and bad qualities. For example, the mobile phone can be used as an effective multi- functional equipment. If we use the same equipment in the wrong way, it will cause bad results. Likewise the computer, television, radio and cinema also can be used for both good and bad. Although you find very attractive types of food in the market, you should be very careful about their nutrition, qualities, sanitation and how they affect your life. Let us be aware of the bad in our society and keep in our minds that they will bring on bad results to our society.



Complete the following chart mentioning the results of the good and bad in our society.

The good in our society	The results	The bad in	The results
	by practising	our society	by practising
	good		bad
01 Reading books			
02 Composing poems			
03 New inventions			
04 Sports			
05 Collecting stamps			
06 Use of the internet			
07 Use of the television			
08 Appreciate local things			
09 Preserve the national			
heritage			

3.5. Let us respect our traditions, rules and regulations

There are traditions related to the various stages of our social life. Similarly, there are a number of rules and regulations which are necessary for good administration. These two aspects result in the well-being of the person and society. When hoisting the school flag, reciting the school anthem and the national anthem we should respect them. We do it because it has become one of our traditions and social

standards. Here we all become a group of the followers of social traditions and rules and regulations.

A quiz competition was held at the Navodya Maha Vidyalaya in the North Western province by the grade 6 students on the topic of "Let us respect social traditions, rules and regulations". This program consisted of two groups called Hiru and Sandu. This was conducted by the teachers of Citizenship Education and History.

Hiru group

S and u gr o up



Explain what "traditions" means and give three examples.

Traditions mean the social standards that have existed from the past.

- 1. Respect the customs of our own society
- 2. Respect elders
- 3. Protect one's own cultural heritage



What are rules? Please give us 3 examples.





The conditions passed by the government for the personal and social benefit and to control the personal behaviours are called rules. For example; traffic law, criminal law, etc. Every rule has a punishment. Law considers everyone equally.



What is "regulation"?



Regulations are the set of conditions accepted as not to be done

What are customs and manners? Please give us 3 examples.





Customs are what we should follow including what we should avoid or refrain from.

Customs: 1. Religious observation worship

2. Parents and the teachers

3. Polite use of language

Manners 1. Chew nails and hair

2. Eavesdrop on others secret conversations.

3. Dress up in unsuitable dress codes.



State four advantages of following traditions

- 1. Have a peaceful environment.
- 2. Minimize conflicts by respecting each other.
- 3. Build up love and trust among each other
- 4. Build up a friendly environment for a good administration.



State 3 advantages of following rules and regulations





Produce good leaders
Produce a righteous society
Produce a peaceful environment

All of you participated in the quiz competition. Every answer is correct. The two groups have equal marks and therefore both teams win the competition today. We hope you may improve your knowledge of social traditions and rules and regulations through this competition.

Respecting as well as following social traditions, rules and regulations is our responsibility and then our society will become a better place to live in



- 1. Prepare a booklet on traffic rules and pedestrian rules.
- 2. Prepare a list of traditions you follow in your school and at home.

3.6. Let us use resources economically

Resources are what we blessed with, by the nature. The Following are examples of such resources we use;

- Sun light
- Air
- Water
- Forests

- Land
- Mineral resources
- Wild animals

These natural resources help the existence of human beings as well as the environment around us. We use the resources in our environment

in order to satisfy our various needs. Air, water and sunlight are essential resources in our lives.

We produce different kinds of things using natural resources such as land, forests and mineral resources. Think about various tools you use to fulfil your needs at the school and at home. All these tools are man - made, using the resources in our environment.

Examples of man - made resources:

Furniture Glassware Porcelain Roofing tiles Bricks

Look at the following pictures. Think about the resources used to make them.



Fig. 3.2

Why should we economize on resources?

Do you know that most of the resources we use are limited?

Water is an essential natural resource. Water is essential and useful for drinking as well as for other daily needs. More than that, we essentially need water for food cultivation, industries and numerous other things. Although most parts of our earth have been covered by water, the amount of drinking water is very little. We always hear about incidents related to the pollution done to water by people. Therefore, we should use water economically and avoid water pollution.

Land is also a limited resource. Apart from mountains, reservoirs and swamps, there is very little land for human habitats and food cultivation.

Just as water and land, we have very limited resources of mineral oil, coal, iron, copper, tin, sand and mud also. These resources get depleted when we use them. You can understand this situation through a simple example. When you pump petrol or some other fuel into your vehicle it burns and the vehicle runs on the power generated. Fuel that is burnt cannot be recovered. Coal is also a very good example of this. Therefore, all of us are expected to use these resources economically.

The consumption of the resources has been increased as a result of the development of the industrial sector. As the population and the needs of the people increase, the consumption of resources increases day by day automatically.

The resources are not equally distributed on earth. These days in Sri Lanka a mineral oil exploration is taking place. Coal has not been found in Sri Lanka yet. Hence, we have to import some of the resources from other countries and have to spend a large amount of money on imports.

Therefore, we should use resources frugally in order to meet our needs. At the same time, we should preserve them for future generations. We should consider it as our duty and responsibility.

How to prevent waste of resources

Resource	Measured to prevent waste of resources
Water	 Open the water tap according to the need. Close tight after using the tap Use a vessel when using water for washing
Electricity	 Unplug electric equipment when they are not in use Iron clothes as much as possible at one time Use lights of high efficiency
Desks, chairs and other equipment	 Paint them and prevent corrosion Do not expose them to damp.

The advantages to us of the prevention of waste of resources.

- Save money
- Save resources for future generations to meet their needs
- Minimize environmental disasters



(1) Complete the following chart

Write down three pieces of equipment use in your home	Write down the resources that have been used to make them.
1.	
2.	
3.	

3.7 Let us protect public property

We have a number of needs to be accomplished in our daily life. Food, home and clothes are our basic needs. Education, getting treatment for diseases, travelling, enjoying leisure are also among our needs. Other than these needs there are many more needs to be fulfilled in our daily life. Think about the services provided to meet these needs.

The school is for education. Hospitals are for getting treatment for diseases. Bus services are there for our needs in travelling. Similarly there are many facilities provided to spend our leisure. Think about different types of such institutions that have been established to meet your needs.

The buildings, equipment, machines and many other materials that belong to these services are called public property.

The service stations and their property which have been established with the contributions of the general public to fulfill their own necessities are called public properties.

The nature of the public property

- The main objective is the well-being of the general public and provide services to them.
- These facilities have been provided by the government without expecting any profit
- Available to everyone.





Fig. 3.3

Buildings, desks, chairs, computers, library books, laboratory equipment, sport equipment etc. in your school are public property. They are provided to you by the government to filfill your educational needs. You have the right to use them in order to polish your skills and at the same time you are expected to preserve them for future generation.

The buildings, tools and different types of equipment in a hospital are public property which help to provide health services. Every person who gets the service of these places should consider that it is their duty to protect them and keep the place clean.

The government has taken steps to renew roads and construct high ways in Sri Lanka. The objectives of these projects are to facilitate fast and safe journeys and the transport of goods. Safety fences and traffic lights have been established, considering the safety of its users. It is our responsibility to protect them as citizens.

Besides, we should not misuse roads or obstruct travelling. The pedestrians and the drivers who use the roads should care about their own safety and that of others.

We use electricity to facilitate our daily activities. As such, every citizen should be concerned about protecting power stations and the equipment which generate electricity.

Buses, bus stands, trains, railway stations, play grounds, children's parks and libraries are also considered public property. We should contribute to protect and keep these places clean, as good citizens.

There are common wells, tube wells, tanks and irrigation works in rural areas to fulfill citizens' common needs. Apart from the above mentioned public property, there are many other public utilities for common services which help meet common needs of our society. We as virtuous citizens should handle public property with care.

The advantages of protecting public property.

- Can provide efficient service
- As it saves the expenditure of renewing and maintaining, the remaining money can be used for the development of the country.
- Be able to improve the facilities to ensure good living standards.
- Preserve them for the needs of future generation.

Measures to protect public property

- Protect public properties considering them as our duty and responsibility
- Avoid misuse of public property
- Inform the relevant institutions about the damage caused to public property
- Give the same opportunity to others to use them
- Do not use public property as private property
- Pay maintenance fees regularly
- Inform the authorized institutions when you find any kind of serious damage, caused to a public property.
- Educate the others on protecting public property



01. Read the following headings in column I, II, III, IV and complete the chart.

Column I	Column II	Column III	Column IV
Public property	The services	The difficulties	Measures to
used daily	provided by	one faces if they	be taken to
	such property	are destroyed	protect them

- 02. Prepare a poster on the importance of protecting public property.
- 03. Prepare a list of telephone numbers of the institutions that one should inform about the misuse and damage to public property.
- 04. Identify water leaks on taps in your school and inform your teacher in charge of Citizenship Education
- 05. Identify a particular place where you can find damaged public property and suggest what you can do to minimize the damage.

4.2 "Let us protect the environment"

We are surrounded by the environment. The air, sea, waterfalls, rivers, animals, natural trees are considered the natural environment. They are the gifts of nature. Beside this, the most important thing is, all of them have been created without the intervention or influence of man.

The environment created without the intervention of man is called the physical environment.

Here are some photographs of beautiful scenery from the physical environment.



Fig. 3.4

Man is also a part of the same environment. You can find different types of man-made objects all around the environment. Parks, buildings, roads, pounds, tanks are examples for them. They can be called built environment.

Man-made objects in the natural environment belong to built environment.

The following are photographs of such creations.



Fig. 3.5

We use the environment and its resources in order to fufill our needs. As the population and the needs increase, our interference with the environment also increases.

Therefore, damage caused to water, land and air has increased gradually. Here are some reasons for environmental pollution.

The component	Reasons for	
of the	pollution	
environment		
Water	• Disposal of waste	
	into water	
	• Excessive use of	
	chemical fertilizers	
	in cultivation	
	• Use of agro	
	chemicals	
Land	• Improper disposal	
	of waste	
	• Use of chemical	
	fertilizers in	
	cultivation	
	• Use of agro	
	chemicals	
	• Destruction of	
	forests.	
Air	 Smoke released 	
	from factories	
	 Smoke released 	
	from vehicles	
Sound pollution	• Excessive sound	
	from loud speakers	
	 Sounds of horns 	
	 Sounds of rock 	
	blasting	









Fig. 3.6

We have heard about environmental pollution and pollution due to the immense damage caused by mankind to the environment. Now, we are facing the problem of drinking contaminated water which causes numerous diseases. Similarly fish and other aquatic resources have been destroyed as a result of water pollution.

Air pollution also causes various diseases. Further, there is the danger of atmospheric warming due to the heat of the earth and destruction of the ozone layer.

How to protect the environment as good citizens.

- Be sensitive to the environment.
- Avoid disposing waste into water.
- Keep the reservoirs and their surroundings clean
- Use carbonic fertilizer instead of chemical fertilizers
- Use local agricultural methods instead of agro chemicals
- Proper disposal of harmful objects into the environment
 Ex :computer equipment, CFL bulbs, mobile phone batteries
- Proper disposal of garbage
- Encourage garbage recycling projects
- Use decaying garbage for the production of organic fertilizer
- Use loud speakers, radio and other equipment without disturbing others.

Our responsibility and duty is to protect the environment and its partners. Hence, our dream of living in a beautiful environment will come true and it will be there for the future generation also.



- 1. Select a place in your school that you should develop and give three suggestions on the regular maintenance of that place.
- 2. Get your teacher's advice and the support of the other colleagues on the implementation of your suggestions and their proper maintenance.

4.3. Let us preserve the local identity with pride.

The following ideas are from the Television discussion held on the topic "Our motherland."

"Sri Lanka is a wonderful country. Our country has a range of climates that we can find all over the world except snow. The crops that grow in any cold country, can be cultivated in Nuwara Eliya. Areas like Jaffna and Mannar, have a warm climate. The other areas have an intermediate climate. There are rivers, water streams, tanks, ponds and also lots of waterfalls in our country."

"In America we cannot find a single green coloured tree until we move 30 kilometers out of New York City. The trees over there also remain green only for half a year. They do not have a sunny day time throughout the year. They cannot believe their eyes when they see our country full of green."

"In some other countries human beings and animals die due to the excessive heat and unbearable cold. But in our country we do not find such unbearable cold or heat. Our climate does not cause harm, but is conducive to life."

"We have banana, papaw, grapes and all the other fruits right throughout the year. Coconut and areca nut are abundant throughout the year. Every moment we hear sweet songs of birds. We cultivate cinnamon, cardamom, cloves, coconut, rubber, cocoa, pepper and betel right through the year. Every forest is a store of medicine. We have inherited a golden land of gems, graphite, ilmenite, phosphate and many other mineral resources. As such we can proudly say that we are born to a prosperous country." Our ancestors have created many things. These creations have been admired as remarkable creations by the whole world, despite the development of modern technology.

After the discussion a song composed by Mahagama Sekara and sung by Visharada W.D.Amaradeva was played and some visuals related to that song were telecast.

රත්නදීප ජන්ම භූමි ලංකාදීප විජය භූමි මේ අපේ උදාර වූ මාතෘ භූමියයි මාතෘ භූමියයි ආදි සිංහලේ - වීර මී මුතුන් ලෙයින් සාර වූ උදාර වූ - මාතෘ භූමියයි මාතෘ භූමියයි

මාණිකා සේ පොළෝ ගැබේ නිධාන වී ඇත්තෙ ඒ අභීත දූ පුතුන් ජාතියේ නාමයෙන් සංගාම භුමියේ ජීවිතේ පුදා හෙළු ලේ කඳයි ගංගා තරංග රාව දී රිදී වනින් මල් පිපී කුළින් කුළේ හැපී ගායනා කරන්නේ - ආකාශයේ නැගී වීරයින්ගෙ ඒ යශෝ ගීතයයි

සින්ධූප මාන වැව් තලා මතින් ඇදී පද්ම රේණුයෙන් සුගන්ධ වී රන් කරල් නමා නමා - සිත් පුබෝධයෙන් පුරා එන්නෙ උන් හෙළු පුාණ වායුවයි இலங்கை என்பது நம் தாய் திருநாடு எழில் மிகுந்த இயற்கை வளம் நிறைந்த நந்நாடு மாணிக்க முத்துகளும் மாண்புறு காட்சிகளும் மனதைக் கவர்ந்திடும் நாடு

யாழ்ப்பாணம் என்று சொன்னால் தேன்சுவை ஊறும் பனைவளமும் புகையிலையும் ஒன்றாக வளரும் கந்தனின் நல்லூர் கண்டு கடல் வளம் நிறைய உண்டு கரை வளம் பெருகுது அங்கு

கோணேஸ்வரர் கோயில் கொண்ட திருமலையூரில் இராவணேசன் ஞாபகமும் வருகுது அங்கே கன்னியா வெந்நீர் ஊற்றும் கலங்கரை ஒளி விளக்கும் இயற்கை துறைமுகந்தானே

மீன்பாடும் தேன்நாடு கிழக்கிலே உண்டு வீரநகர் வன்னியிலே வேளாண்மை உண்டு மடுமலை நாயகியும் மன்னாரில் பவனி வரும் மங்காத காட்சியும் உண்டு

நுவரெலியா பொகவதந்தலா அற்றன் சாமிமலை தேயிலையாய் பொன் விளையும் பூம்பொழில் சோலை சிவனொளி பாதமலை தலதா மாளிகையும் தெரிந்திடும் மாமலை நாட்டில்

சீகிரியா பொலந்றுவை அநுராபுரமும் தம்புள்ள வில்பத்து கதை பல சொல்லும் கந்தளாய் இனித்திடுதே கல்லோயா மயக்கிடுதே கண்களால் காண அழைக்குதே

தலைநகராம் கொழும்பின் நாகரிகமும் கண்டு மின்மினியோ மினிமினியோ காட்சிகள் உண்டு காணாத புதுமைகளைக் காணலாம் மாநகரில் பாரீர் கொழும்பு நகரையே

நன்றி: ஏ.இ. மனோகரன்

Ratnadeepa (Island of Gems), Janma Bhoomi (Country where one in born), Lankadeepa (Island of Lanka), Vijaya Bhoomi (Island of Victory), this is our noble mother country, It is the noble mother country which was fertiled, from the blood shed by our heroic ancestors nourished.

The precious stones that were buried under ground are the bloods of our ancestors who dedicated their lives at the war front.

Rivers, blooming silvery flowers are retreating and splashing sings the song of fame of those ancient heroes.

The wind that blows kissing the tanks that can be compared to mighty ocean, being fragrant with lotus pollen, bowing of the golden paddy seeds and filling minds with enthusiasm in the breath of life shed by our ancestors.

This is the precious and prosperous land of ours. Our heroes have sacrified their life for our mother land and their blood is the precious treasures buried in the motherland. Even the wind sings the heroic song for the heros who sacrificed their life at the warfront.



Fig. 3.7

The standing Buddha statue of Aukana, situated near Kala Veva in Anuradhapura is 39 feet 10 inches high. It is an excellent piece of art. This wonderful creation proves that Sri Lanka had very skillful artists with excellent technical skills to engrave the natural quality to a huge rock, carving it gently with a sharp chissle. We have inherited a number of wonderful creations, such as the Smadhi statue and moonstone in MahameunaUyana in Anurahapura. Apart from the above mentioned Aukana statue, the world heritage site Sigiriya can be considered as a monument of our prestigious history.



Fig. 3.8



Fig. 3.9

We have evidence to prove that the technical knowledge and skills Sri Lankans possessed of irrigation systems can compete even with modern technology. The tanks built for agricultural and other needs in the dry zone surpass the sea. Kala Veva, Parakrama Samudraya and Minneriya Veva are the best examples of such massive creations. These wonderful creations are the results of our ancestors' superb technical skills and labour. The Jaya Ganga is a miraculous creation of irrigation technology which carries water from Kala Veva to Thisa Veva. It is 17 miles in length and 40 feet wide and the slope is 6 inches per a mile. The inheritors of such miraculous creations are none other but we; Sri Lankans. Therefore, our responsibility is to create such national heritages as in the past and preserve them.

We should know our own national identity and should be proud of it as Sri Lankans. Our culture, resources and products speak of our national identity.

Local culture:

- Religions and religious festivals
- Special artistic creations based on religion
 Eg: sacred places, statues, dagobas, wall paintings, stone carvings etc.
- Literary works and folklore
- Indigenous medicine local customs
- Irrigation culture, tanks and reservoirs



Fig. 3.10

National resources:

- Mineral resources (graphite, gems, soil, phosphate)
- Wild animals, waterfalls, various types of beautiful flora and fauna
- Different types of grain and vegetables
- Fruits
- Other crops, Natural harbours



Fig. 3.11

Local products:

- Clothes
- Porcelain, roofing tiles, bricks
- Brass works, wooden works
- Masks
- Reedware
- Food
- Local creations



Fig. 3.12

Now we have identified what our national or local identity is, and through that knowledge we are able to understand the importance of our national identities. First we should identify our own products and appreciate them. Our responsibility is to give priority to our local products.

Importance of appreciating local products and resources

- To be proud of local products
- To be able to make maximum use of local resources
- To be able to start different types of products using local resources that open up paths to new job opportunities

- To be able to save money we use on imports
- To be able to produce fresh quality products such as food items
- To be able to identify local resources and start new productions using them
- To be able to buy these products at a low price
- To be able to have faith in the products
- To be able to generate good attitudes regarding local products

We believe that you have identified the importance of appreciating local products in order to stand as one nation. We hope that you will give priority to the preservation of the national heritage we inherited from the past and safeguard it for future generation. This is the duty of every citizen.

Summary

After studying of this chapter, you will be able to inculcate the following qualities as a good citizen.

- ★ Use of polite language
- ★ Respect the ideas of others and come to conclusions through discussion
- ★ Practice discipline and behave well
- ★ Identify the good and bad
- * Respect the traditions, rules and regulations
- ★ Economical use of resources
- ★ Protect public property
- **★** Protect the environment
- ★ Appreciate the indigenous products